

## Valley Line West LRT

LRT – Light Rail Transit








#### **Alignment**

The Valley Line West LRT alignment is separated into 9 areas running from Downtown Edmonton to Lewis Farms.











**Heavy Duty Equipment** 



#### **CAUTION**

Although Heavy Duty Equipment is cool, they are **very** dangerous and must only be operated by a trained professional.

Watch for hazards!



#### **Hazards**

Hazards to watch for include construction tools, tripping hazards, holes and uneven ground, and site machinery.









# Safety PPE

Personal Protective Equipment



#### **How to Cross a Construction Site**



Stop, look, listen for construction vehicles



Make eye contact with worker for 3 seconds



Listen and watch for instruction



Follow directional signage




#### Signage

When you're around construction, watch for directional signage to guide you in the right direction. Always cross at designated crosswalks if possible.





# Spot the Oangers







## **Emergencies**

In case of emergencies, you can call 911







What does LRT stand for?

Light rail transit



What does PPE stand for?

Personal protective equipment







#### Name 3 articles of PPE

Hard hat, safety glasses, construction vest, gloves, work pants, protective boots



You need to cross the worksite and see there is machinery nearby. What do you do?





Name 3 examples of machinery



In case of an emergency, who do you call?

911



#### Review



Watch out for heavy duty equipment and hazards



Always follow directional signage



Watch and listen for instruction when crossing a constructions site



## Questions?





## Thank you!

Stay Safe!